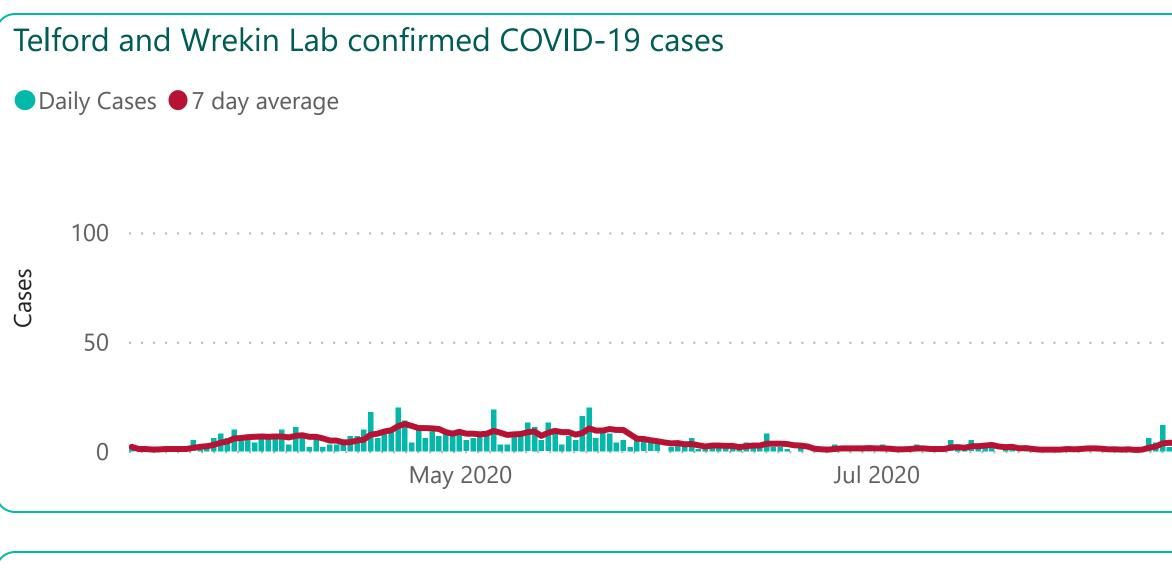
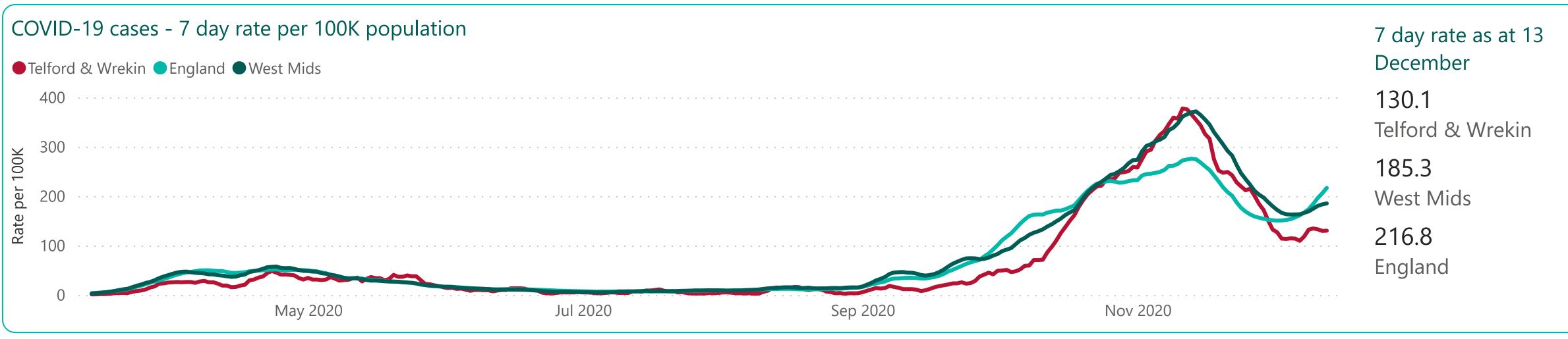
# COVID-19 cases week ending 13 December





Sep 2020

### Source: PHE: Coronavirus (COVID-19) in the UK

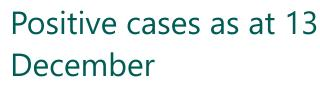
Data correct as at 16 December

Telford and Wrekin COVID-19 Dashboard Produced by Research & Intelligence <u>Research.Intelligence@telford.gov.uk</u> Disclaimer:

Telford & Wrekin Council, while believing the information in this publication to be correct, does not guarantee its accuracy nor does the Council accept any liability for any direct or indirect loss or damage or other consequences, however arising, from the use of such information supplied. For our full Terms and Disclaimer, please see http://www.telford.gov.uk/terms

Nov 2020






4,650 Total cases since 14 March

234 Cases in last 7 days

33.4 Daily average in last 7 days



## COVID-19 total weekly cases



### About this data:

This chart shows the number of positive cases from the end of May 2020 following the introduction of more widespread testing. Prior to this date most testing was carried out in Hospital and Care Home settings.

### **Disclaimer**

Source: <u>PHE: Coronavirus (COVID-19) in the UK</u> Data correct as at 16 December



Celford & Wrekin							
	0	U	N	1 (	C	l	L
	2	34					
2		· <del>- ·</del>					
ý	)						