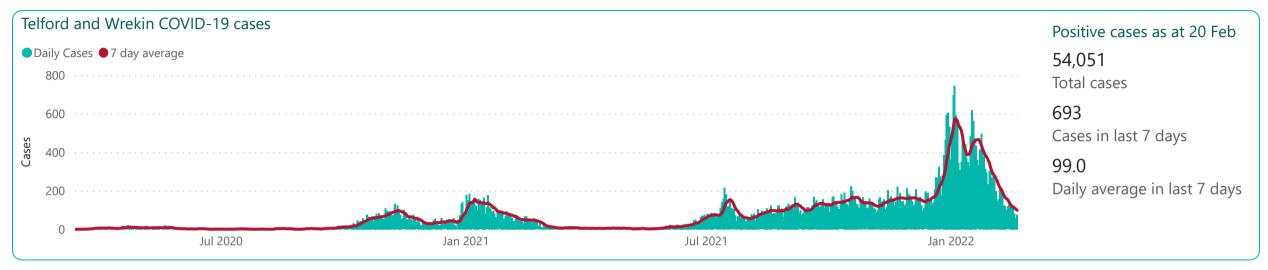
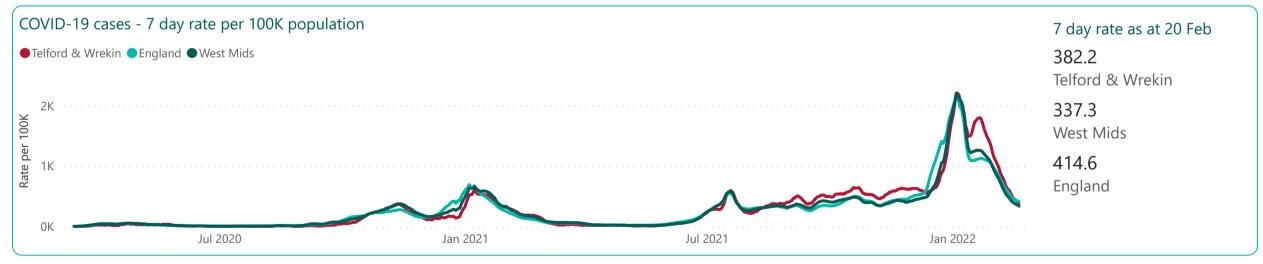
# COVID-19 cases week ending 20 February







#### Source:

GOV.UK Coronavirus (COVID-19) in the UK

Data correct as at 23 February

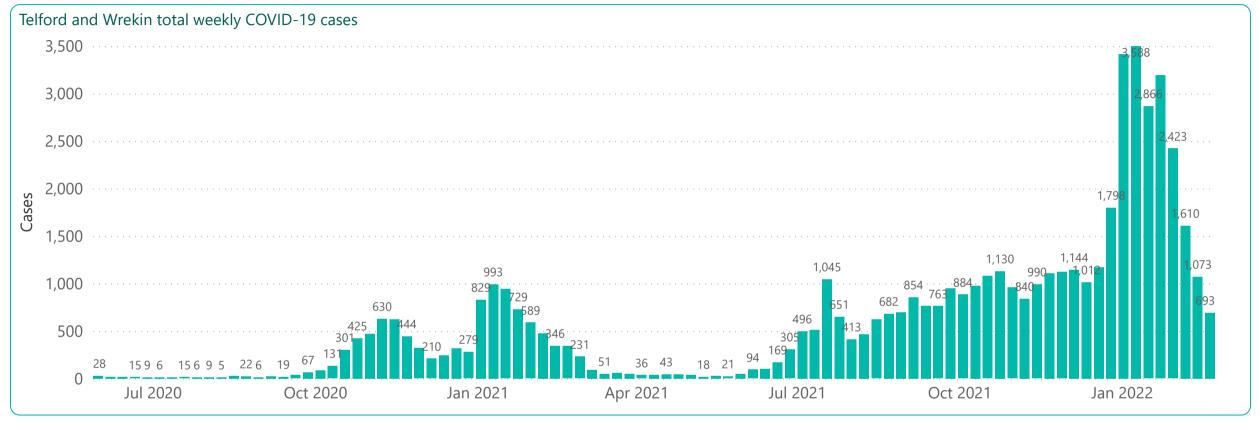
Telford and Wrekin COVID-19 Dashboard
Produced by the Insight Team <a href="mailto:insight.team@telford.gov.uk">insight.team@telford.gov.uk</a>

#### Disclaimer:

Telford & Wrekin Council, while believing the information in this publication to be correct, does not guarantee its accuracy nor does the Council accept any liability for any direct or indirect loss or damage or other consequences, however arising, from the use of such information supplied. For our full Terms and Disclaimer, please see <a href="http://www.telford.gov.uk/terms">http://www.telford.gov.uk/terms</a>

# COVID-19 total weekly cases





### About this data:

This chart shows the number of positive cases from the end of May 2020 following the introduction of more widespread testing. Prior to this date most testing was carried out in Hospital and Care Home settings.

## **Disclaimer**

### Source:

GOV.UK Coronavirus (COVID-19) in the UK Data correct as at 23 February