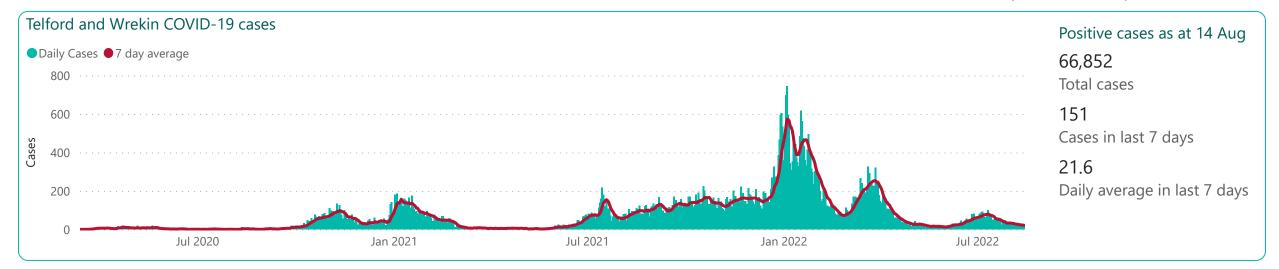
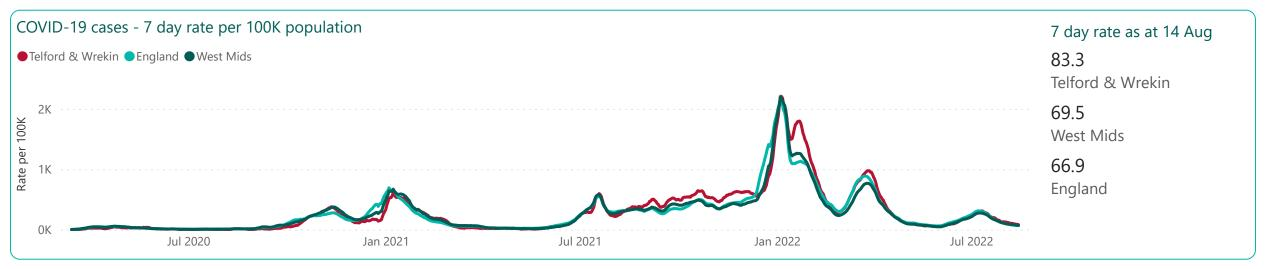
# COVID-19 cases week ending 14 August

Telford & Wrekin Co-operative Council

Protect, care and invest to create a better borough





Source: GOV.UK Coronavirus (COVID-19) in the UK Disclaimer:

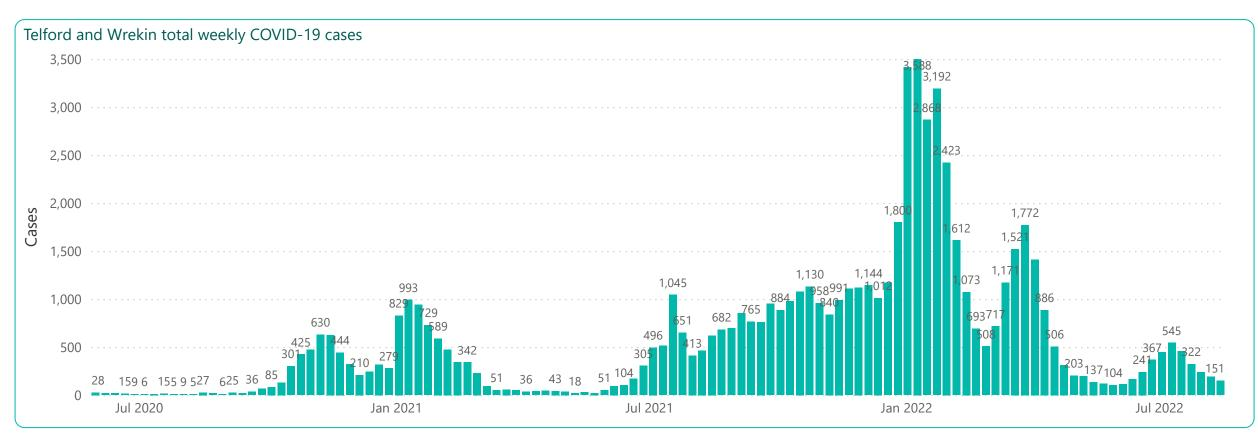
Telford & Wrekin Council, while believing the information in this publication to be correct, does not guarantee its accuracy nor does the Council accept any liability for any direct or indirect loss or damage or other consequences, however arising, from the use of such information supplied. For our full Terms and Disclaimer, please see <a href="http://www.telford.gov.uk/terms">http://www.telford.gov.uk/terms</a>

Data correct as at 17 August

Telford and Wrekin COVID-19 Dashboard Produced by the Insight Team <u>insight.team@telford.gov.uk</u>

## COVID-19 total weekly cases





#### About this data:

This chart shows the number of positive cases from the end of May 2020 following the introduction of more widespread testing. Prior to this date most testing was carried out in Hospital and Care Home settings.

#### **Disclaimer**

### Source:

GOV.UK Coronavirus (COVID-19) in the UK Data correct as at 10 August.